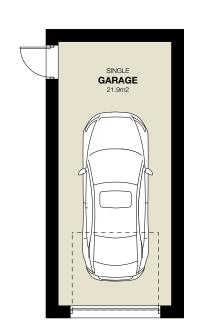
Residential Development at Grove House, Burbage

Plot 2 Garage Proposed Floor Plans & Elevations


198-TAA-XX-ZZ-DR-A-1202

P05

Ground Floor = 21.9m2 **Total = 21.9m2**








2 Garage Roof Plan
Scale: 1:100








5 Rear Elevation
Scale: 1:100



4 Side Elevation
Scale: 1:100



6 Side Elevation
Scale: 1:100

No

This drawing is to be read in conjunction with all other consultants and specialist sub-contractors' drawings, throughout design, tender & construction. All structural and MEP information shown on these drawings is based on structural & MEP philosophy & is to be fully designed, detailed & dimensioned by

All specified manufacturers are 'or equal & approved' whether stated or not. Any equivalent product manufacturer must be approved in writing by the Contract Administrator and Principal Designer befi

The main contractor is responsible for checking all dimensions prior to commencement of work. An

S2 - Suitable for Information Preliminary

1 2 3 4 M

P05	08/10/2024	Drawing Revised	SD
P04	03/10/2024	Elevations Names Revised	SD
P03	13/06/2024	Elevations updated	AA
P02	03/06/2024	Elevations Revised	SD
P01	10/05/2024	Inital Issue	SD

